VF STRAIGHT ARM DIRECT MOUNT

Williams

1/4-20 thread tap

INSTALLATION INSTRUCTIONS

WARNING:

- This product must be installed in accordance with the applicable installation code by a person familiar with the construction and operation of the product and the hazards involved.
- Make sure all electrical power is turned off while installing the fixture.
- This luminaire must be adequately grounded for protection against shock hazards and to assure proper operation.
- Disconnect power before servicing.
- LEDs are ESD (Electro Static Discharge) sensitive devices that can be easily damaged if the proper ESD mitigating steps are not taken.
- LEDs are very sensitive to mechanical damage. Caution must be taken to avoid damage to the LEDs.
- ESD or mechanical damage voids all warranties.

TOOLS/FASTENERS REQUIRED:

• Torque Wrench with range of 15-125 lb-in.

 VF1
 VF2

 1/8" Hex Key
 1/8" Hex Key

 #25 (.149") drill
 5/32" Hex Key

 #10-24 thread tap
 #7 (.201") drill

FOR USE WITH:

VF1-DMVT

VF1-DMHT

VF2-DMVT

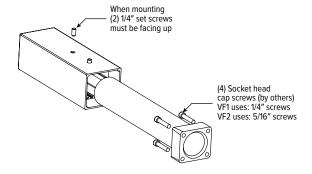
VF2-DMHT

DIRECT MOUNT INSTALLATION

FOR HORIZONTAL OR VERTICAL MOUNTING ONLY.

STEP 1: Remove extruded sleeve from pipe support by loosening (do not remove) (2) 1/4-20 set screws.

FIG 1.1



STEP 2: Feed incoming power supply wires through the pipe support and install pipe support to a pole, anchored base, or other structure

NOTE: Mounting hardware, by others, must be adequate to support the weight of the fixture (VF1: 8 lbs., VF2: 20 lbs., plus the mounting arm weight: up to 7 lbs.)

STEP 3: Use mounting base as a drilling template and center-punch before drilling/threading so drill does not walk at angle.

Tighten (4) socket head cap screws in base to 60-70 lb.-in. torque.

STEP 4: Slip-fit extruded arm over pipe support and field wires. Level extruded sleeve then tighten the (2) 1/4-20 set screws.

STEP 5: Refer to VF INSTRUCTIONS for fixture mounting.

FIG 5.1 DMHT Dims

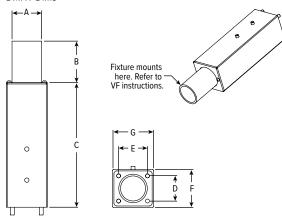
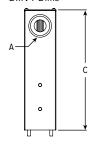
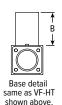
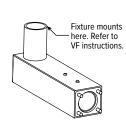


FIG 5.2 DMVT Dims







		Α	В	С	D	E	F	G
VF1	DMHT	1-15/16"	2-3/4"	8″	1-5/8"	1-7/8"	2-1/2"	2-11/16"
	DMVT			10"				
VF2	DMHT	2-3/8"	4-1/4"	12"	2-3/16"	2-1/2"	3-3/8"	3-13/16"
	DMVT			14"				